

Thursday, February 08, 2018

FX Themes/Strategy/Trading Ideas

- Despite negative US equities, the USD climbed against its G10 peers (except the JPY) on Wednesday following a 2-year bi-partisan Senate budget agreement. JPY meanwhile outperformed on the crosses on cited unwinding.
- US Senate announced a 2-year budget agreement that provides another USD300bn in additional funding and suspends the federal debt ceiling till March 2019. UST curve lifted with the 10y yield up at 2.845%.
- Somewhat dovish comments from the Fed's Evans was balanced by Williams, who, despite endeavoring to sound gradualist, indicated that the Fed was focusing on inflation, tax cuts would raise GDP this year, and that he was ambivalent between 3 or 4 hikes this year.
- The ECB's Nowotny said the US Treasury is deliberately weakening the USD. More importantly, a coalition agreement between the CDU-bloc and the SPD on the German political front failed to support the EUR with investors (and Merkel) viewing the deal as concessionary (Finance ministry goes to the SPD).
- The RBNZ was unchanged as expected but the central bank cut its 1Q growth forecasts and projected inflation trajectory, and despite apparent comfort with the NZD's level. RBNZ's Spencer stated that "Monetary policy will remain accommodative for a considerable period" with the central bank now expecting inflation to reach the midpoint of its 1-3% range in 3Q 20, 2 year later than previously projected. The RBNZ's McDermott early Thursday in Asia also chimed in with similarly neutral comments on the inflation outlook.
- Today, the Fed's Kaplan (0915 GMT), Harker (1300 GMT), and Kashkari (1400 GMT) are penciled in while the ECB schdeul is corwded with Weidmann (0845 GMT), prate (on Twitter @0915 GMT), Villeroy (1015 GMT), Mersch (1030 GMT), and Praet again at 1045 GMT. Meanwhile, the BOC's Wilkins is due at 1745 GMT. On other fronts, the BOE MPC and Inflation Report today are also due at 1200 GMT.
- Overall, the broad dollar may be finally responding to rate differential arguments (thus far this month). Meanwhile, the weak dollar narrative continues to be chipped away gradually by less than enthusiastic policy postures (read: not as hawkish as expected) from the other core central banks. To this end, expect investors to be on the lookout for any

Treasury Research & Strategy

Emmanuel Ng

+65 6530 4073

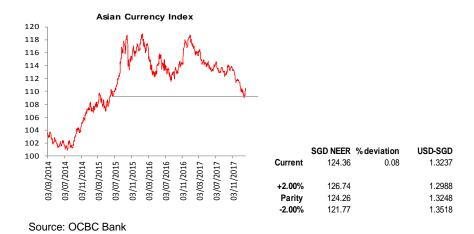
ngcyemmanuel@ocbc.com



strengthening in the Fed's forward guidance, potentially disrupting the implied steady state of 3 Fed rate hikes this year. Intra-day, stay heavy on the AUD-USD (RBA's Lowe at 0900 GMT) on a weak commodity complex while remaining supported on the USD-JPY (near term USD resilience).

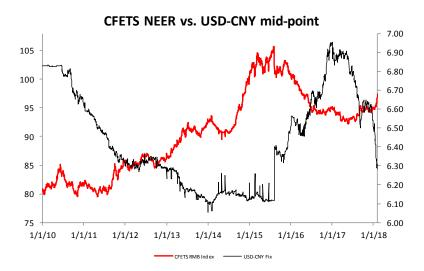
Asian FX

- EM equities shed further ground on Wednesday and EM FX retreated against eh USD in tandem with the majors. Expect USD-Asia and the ACI (Asian Currency Index) to shy away from the downside despite the FXSI (FX Sentiment Index) dipping deeper into Risk-neutral territory.
- The RBI left is key policy parameters unchanged as expected yesterday with the central bank coming across as more neutral than expected – lending support to govies. Today, the BSP is also expected (by the consensus) to leave its key policy parameters unchanged at 0800 GMT despite hawkish hints from the central bank last week. China January trade data is also on tap today.
- Meanwhile, the net portfolio inflow environment in Asia continues to demonstrate vanishing net inflows (on a rolling basis) for the KRW, TWD, and THB, while the IDR and PHP are now experiencing net outflows.
- **SGD NEER:** The SGD NEER is softer on the day at around +0.07% above its perceived parity (1.3248) with NEER-implied USD-SGD thresholds higher on the day. We look for a -0.20% (1.3275) to +0.20% (1.3222) range to prevail intra-day.



 CFETS RMB Index: The USD-CNY mid-point fell (as largely expected) to 6.2822 from 6.2882 yesterday. This resulted in the CFETS RMB Index gaining further (we think a little too rapidly in recent sessions) to 97.46 from 97.02 on Wednesday.

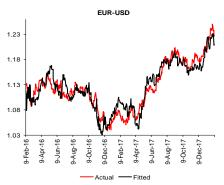




Source: OCBC Bank, Bloomberg

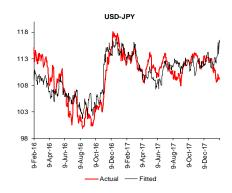


G7



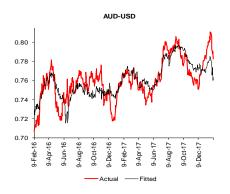
EUR-USD Short term implied valuations continue to tip lower at this juncture with risk of a breach of the .382 Fibo retracement at 1.2222. Thereafter, the 50% retracement at 1.2129 would be expected to come into play. Sentiment for the pair may be expected to be heavy ahead of the raft of ECB appearances today.

Source: OCBC Bank



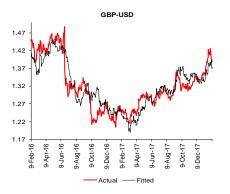
 USD-JPY Short term implied valuations for the USD-JPY are on a slightly higher ledge and 109.00 may offer tangible support if USD resilience continues to be encouraged by Fed-speak later today.

Source: OCBC Bank



AUD-USD AUD-USD has continued to be cratered so far this week on a confluence of negatives (including a less than hawkish RBA). Short term implied valuations are attempting to stabilize but note that with the 50% retracement level at 0.7819 now under threat, the .618 Fibo retracement of 0.7744 may beckon.

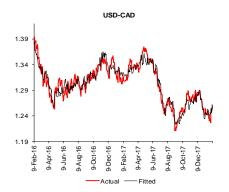
Source: OCBC Bank



• **GBP-USD** A UK government official indicated that this week's ministerial meetings would not yield any concrete Brexit plan details. For today, despite growing wariness of late, a less than hawkish outcome from the BOE today may continue to drive the GBP-USD lower. Next key support is expected towards 1.3800 before 1.3730.

Source: OCBC Bank



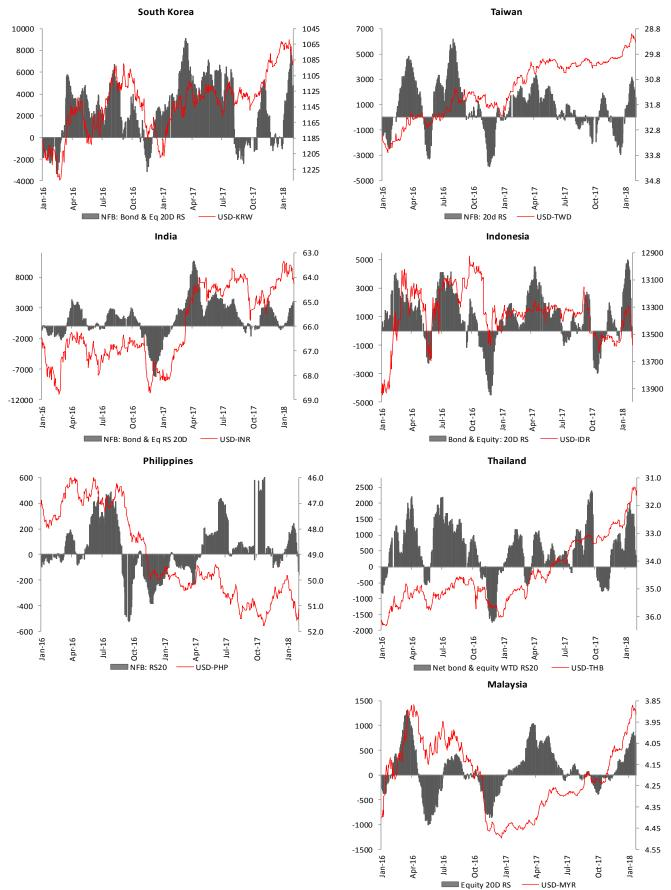


Source: OCBC Bank

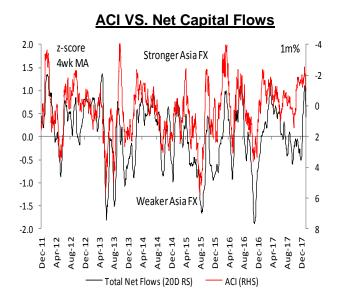
 USD-CAD With global markets likely still tentative and the USD attempting to garner some positive traction, the 55-day MA (1.2598) may continue to attract. Ahead of Wilkins later today, note that short term implied valuations for the USD-CAD remain on a fairly solid footing at this juncture.

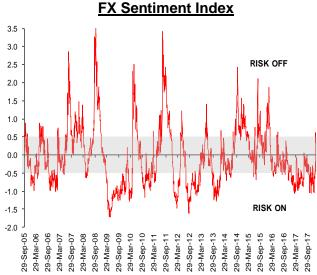












Source: OCBC Bank Source: OCBC Bank

				1M (Corr	elat	ion	Mat	rix			
Security	DXY	JSGG10	CNY	SPXV	ISELCA	CRY	JPY	CL1	VIX	ITRXEX	CNH	EUR
DXY	1	-0.723	0.905	-0.336	-0.415	-0.715	0.9	-0.715	-0.334	-0.491	0.94	-0.986
MYR	0.957	-0.735	0.929	-0.257	-0.351	-0.663	0.901	-0.63	-0.41	-0.51	0.945	-0.939
CHF	0.949	-0.811	0.962	-0.116	-0.257	-0.582	0.901	-0.515	-0.509	-0.648	0.97	-0.93
CNH	0.94	-0.851	0.989	-0.081	-0.158	-0.498	0.889	-0.379	-0.559	-0.709	1	-0.912
THB	0.936	-0.796	0.946	-0.214	-0.31	-0.639	0.913	-0.651	-0.416	-0.588	0.957	-0.918
SGD	0.918	-0.47	0.727	-0.615	-0.618	-0.856	0.79	-0.775	-0.03	-0.166	0.743	-0.898
CNY	0.905	-0.88	1	-0.001	-0.097	-0.428	0.874	-0.436	-0.613	-0.758	0.989	-0.89
JPY	0.9	-0.675	0.874	-0.21	-0.271	-0.636	1	-0.496	-0.438	-0.545	0.889	-0.862
TWD	0.825	-0.655	0.846	-0.335	-0.456	-0.657	0.809	-0.608	-0.26	-0.385	0.845	-0.79
CAD	0.599	-0.129	0.34	-0.77	-0.775	-0.786	0.326	-0.749	0.391	0.259	0.319	-0.551
CCN12M	0.385	0.053	0.308	-0.225	-0.179	-0.313	0.367	-0.217	-0.12	-0.016	0.316	-0.349
IDR	0.049	0.513	-0.291	-0.848	-0.721	-0.562	-0.051	-0.452	0.768	0.76	-0.218	-0.063
KRW	-0.192	0.666	-0.468	-0.751	-0.622	-0.375	-0.252	-0.27	0.87	0.87	-0.416	0.178
INR	-0.32	0.652	-0.473	-0.559	-0.528	-0.329	-0.262	-0.191	0.687	0.769	-0.442	0.315
AUD	-0.722	0.196	-0.434	0.846	0.794	0.884	-0.516	0.792	-0.297	-0.172	-0.413	0.658
USGG10	-0.723	1	-0.88	-0.165	-0.117	0.199	-0.675	0.259	0.624	0.848	-0.851	0.711
PHP	-0.85	0.895	-0.903	-0.034	0.128	0.399	-0.772	0.453	0.614	0.745	-0.903	0.822

0.73

0.691 -0.862

-0.683

-0.81 0.685 0.18 0.344 -0.861

Technical support and resistance levels

	S2	S1	Current	R1	R2
EUR-USD	1.2145	1.2200	1.2279	1.2300	1.2511
GBP-USD	1.3673	1.3800	1.3893	1.3900	1.4303
AUD-USD	0.7814	0.7815	0.7821	0.7900	0.8136
NZD-USD	0.7132	0.7142	0.7199	0.7200	0.7205
USD-CAD	1.2251	1.2500	1.2557	1.2573	1.2584
USD-JPY	108.28	109.00	109.32	110.00	111.51
USD-SGD	1.3044	1.3200	1.3264	1.3289	1.3300
EUR-SGD	1.6075	1.6200	1.6288	1.6300	1.6392
JPY-SGD	1.1927	1.2100	1.2133	1.2135	1.2161
GBP-SGD	1.8180	1.8400	1.8428	1.8500	1.8703
AUD-SGD	1.0352	1.0365	1.0373	1.0400	1.0401
Gold	1304.10	1311.52	1315.60	1359.77	1365.40
Silver	16.20	16.21	16.25	16.29	16.30
Crude	61.10	61.60	61.62	61.70	61.92

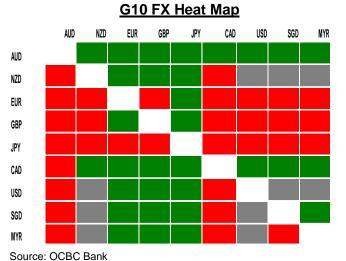
0.65 Source: Bloomberg Source: OCBC Bank

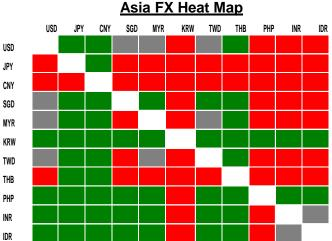
0.338

0.492 -0.912

0.721 0.064 0.247 -0.696 0.851

0.95





Source: OCBC Bank

0.517

0.661 -0.849

-0.89

0.549 0.488

0.472 0.539 0.768

0.314 0.386

-0.861

-0.965

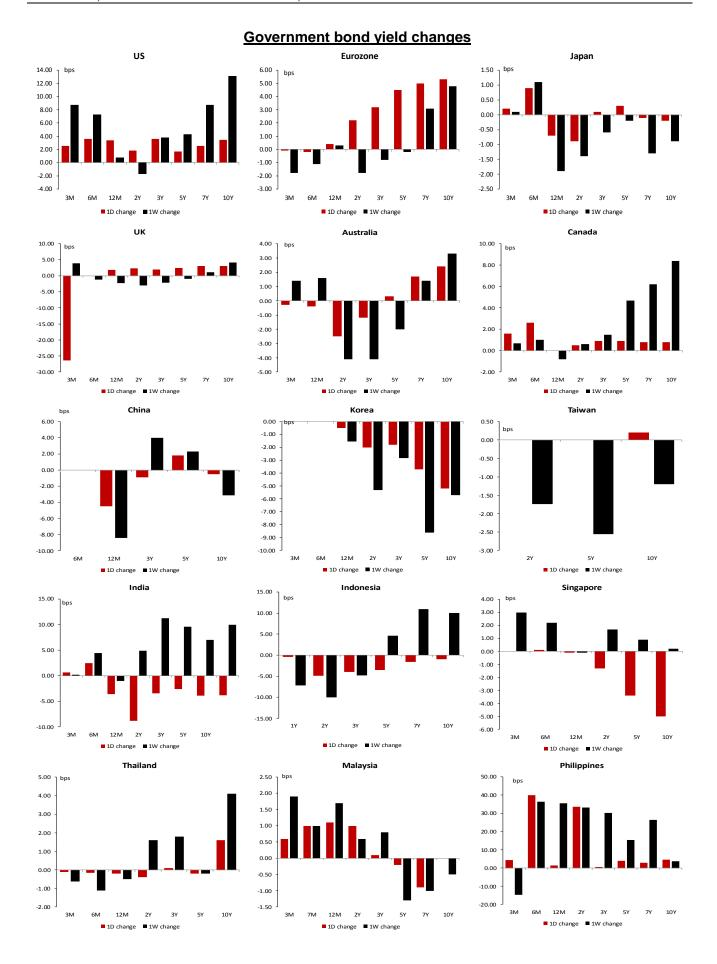
-0.986 0.711

NZD

GBP

EUR







FX Trade Ideas

TACTICAL 1 15-Jan-18 B EUR-USD 1.2199 1.2645 1.2305 "Hawkish" ECB expectations, positive German poloitical news flow STRUCTURAL 2 19-Jan-18 B EUR-USD 1.2274 1.2865 1.1975 ECB likely to alter its forward guidance into the spring 3 31-Jan-18 S USD-JPY 108.67 102.35 111.85 Market fixation on USD weakness, despite mitigating factors and the BOJ RECENTLY CLOSED TRADE IDEAS 1 121-Nov-17 09-Jan-18 S USD-SGD 1.3561 1.3345 Little contagion in geopolitical risks, sanguine portfolio inflow environment, USD fragility 2 09-May-17 12-Jan-18 B GBP-USD 1.2927 1.3700 USD skepticism, UK snap elections, environment, USD fragility 3 27-Nov-17 26-Jan-18 B GBP-USD 1.3344 1.4135 Investors may imputeBrexit talks in +5.56 December. Prevailing USD weakness. 4 16-Jan-18 02-Feb-18 S USD-SGD 1.3230 1.3175 Heay dollar, positive risk appetite, +0.39 SGD NEER not excessively strong	17 Trado Idodo										
1 15-Jan-18 B EUR-USD 1.2199 1.2645 1.2305 "Hawkish" ECB expectations, positive German poloitical news flow STRUCTURAL 2 19-Jan-18 B EUR-USD 1.2274 1.2865 1.1975 ECB likely to alter its forward guidance into the spring 3 31-Jan-18 S USD-JPY 108.67 102.35 111.85 Market fixation on USD weakness, despite mitigating factors and the BOJ RECENTLY CLOSED TRADE IDEAS Inception Close B/S Currency Spot Close Rationale P/L (%) 1 21-Nov-17 09-Jan-18 S USD-SGD 1.3561 1.3345 Little contagion in geopolitical risks, sanguine portfolio inflow environment, USD fragility 2 09-May-17 12-Jan-18 B GBP-USD 1.2927 1.3700 USD skepticism, UK snap elections, +4.71 positioning overhang, hawkish BOE? 3 27-Nov-17 26-Jan-18 B GBP-USD 1.3344 1.4135 Investors may impute Brexit talks in +5.56 December. Prevailing USD weakness. 4 16-Jan-18 02-Feb-18 S USD-SGD 1.3230 1.3175 Heay dollar, positive risk appetite, +0.39 SGD NEER not excessively strong		Inception		B/S	Currency	Spot	Target	Stop/Trailing Stop	Rationale		
STRUCTURAL 2 19-Jan-18 B EUR-USD 1.2274 1.2865 1.1975 ECB likely to alter its forward guidance into the spring 3 31-Jan-18 S USD-JPY 108.67 102.35 111.85 Market fixation on USD weakness, despite mitigating factors and the BOJ RECENTLY CLOSED TRADE IDEAS Inception Close B/S Currency Spot Close Rationale P/L (%) 1 21-Nov-17 09-Jan-18 S USD-SGD 1.3561 1.3345 Little contagion in geopolitical risks, sanguine portfolio inflow environment, USD fragility 2 09-May-17 12-Jan-18 B GBP-USD 1.2927 1.3700 USD skepticism, UK snap elections, +4.71 positioning overhang, hawkish BOE? 3 27-Nov-17 26-Jan-18 B GBP-USD 1.3344 1.4135 Investors may impute Brexit talks in +5.56 December. Prevailing USD weakness. 4 16-Jan-18 02-Feb-18 S USD-SGD 1.3230 1.3175 Heay dollar, positive risk appetite, +0.39 SGD NEER not excessively strong		TACTICAL									
B EUR-USD 1.2274 1.2865 1.1975 ECB likely to alter its forward guidance into the spring 3 31-Jan-18 S USD-JPY 108.67 102.35 111.85 Market fixation on USD weakness, despite mitigating factors and the BOJ RECENTLY CLOSED TRADE IDEAS Inception Close B/S Currency Spot Close Rationale P/L (%) 1 21-Nov-17 09-Jan-18 S USD-SGD 1.3561 1.3345 Little contagion in geopolitical +1.56 risks, sanguine portfolio inflow environment, USD fragility 2 09-May-17 12-Jan-18 B GBP-USD 1.2927 1.3700 USD skepticism, UK snap elections, +4.71 positioning overhang, hawkish BOE? 3 27-Nov-17 26-Jan-18 B GBP-USD 1.3344 1.4135 Investors may impute Brexit talks in +5.56 December. Prevailing USD weakness. 4 16-Jan-18 02-Feb-18 S USD-SGD 1.3230 1.3175 Heay dollar, positive risk appetite, +0.39 SGD NEER not excessively strong	1	15-Jan-18		В	EUR-USD	1.2199	1.2645	1.2305	positive German poloitical news		
3 31-Jan-18 S USD-JPY 108.67 102.35 111.85 Market fixation on USD weakness, despite mitigating factors and the BOJ RECENTLY CLOSED TRADE IDEAS Inception Close B/S Currency Spot Close Rationale P/L (%) 1 21-Nov-17 09-Jan-18 S USD-SGD 1.3561 1.3345 Little contagion in geopolitical risks, sanguine portfolio inflow environment, USD fragility 2 09-May-17 12-Jan-18 B GBP-USD 1.2927 1.3700 USD skepticism, UK snap elections, +4.71 positioning overhang, hawkish BOE? 3 27-Nov-17 26-Jan-18 B GBP-USD 1.3344 1.4135 Investors may imputeBrexit talks in +5.56 December. Prevailing USD weakness. 4 16-Jan-18 02-Feb-18 S USD-SGD 1.3230 1.3175 Heay dollar, positive risk appetite, +0.39 SGD NEER not excessively strong		STRUCTURA	L								
RECENTLY CLOSED TRADE IDEAS Inception Close B/S Currency Spot Close Rationale P/L (%) 1 21-Nov-17 09-Jan-18 S USD-SGD 1.3561 1.3345 Little contagion in geopolitical +1.56 risks, sanguine portfolio inflow environment, USD fragility 2 09-May-17 12-Jan-18 B GBP-USD 1.2927 1.3700 USD skepticism, UK snap elections, positioning overhang, hawkish BOE? 3 27-Nov-17 26-Jan-18 B GBP-USD 1.3344 1.4135 Investors may impute Brexit talks in +5.56 December. Prevailing USD weakness. 4 16-Jan-18 02-Feb-18 S USD-SGD 1.3230 1.3175 Heay dollar, positive risk appetite, +0.39 SGD NEER not excessively strong	2	19-Jan-18		В	EUR-USD	1.2274	1.2865	1.1975	•		
Inception Close B/S Currency Spot Close Rationale P/L (%) 1 21-Nov-17 09-Jan-18 S USD-SGD 1.3561 1.3345 Little contagion in geopolitical risks, sanguine portfolio inflow environment, USD fragility 2 09-May-17 12-Jan-18 B GBP-USD 1.2927 1.3700 USD skepticism, UK snap elections, +4.71 positioning overhang, hawkish BOE? 3 27-Nov-17 26-Jan-18 B GBP-USD 1.3344 1.4135 Investors may impute Brexit talks in +5.56 December. Prevailing USD weakness. 4 16-Jan-18 02-Feb-18 S USD-SGD 1.3230 1.3175 Heavy dollar, positive risk appetite, +0.39 SGD NEER not excessively strong	3	31-Jan-18		s	USD-JPY	108.67	102.35	111.85	despite mitigating factors and the		
1 21-Nov-17 09-Jan-18 S USD-SGD 1.3561 1.3345 Little contagion in geopolitical risks, sanguine portfolio inflow environment, USD fragility 2 09-May-17 12-Jan-18 B GBP-USD 1.2927 1.3700 USD skepticism, UK snap elections, positioning overhang, hawkish BOE? 3 27-Nov-17 26-Jan-18 B GBP-USD 1.3344 1.4135 Investors may impute Brexit talks in December. Prevailing USD weakness. 4 16-Jan-18 02-Feb-18 S USD-SGD 1.3230 1.3175 Heay dollar, positive risk appetite, SGD NEER not excessively strong		RECENTLY CLOSED TRADE IDEAS									
risks, sanguine portfolio inflow environment, USD fragility 2 09-May-17 12-Jan-18 B GBP-USD 1.2927 1.3700 USD skepticism, UK snap elections, +4.71 positioning overhang, hawkish BOE? 3 27-Nov-17 26-Jan-18 B GBP-USD 1.3344 1.4135 Investors may impute Brexit talks in +5.56 December. Prevailing USD weakness. 4 16-Jan-18 02-Feb-18 S USD-SGD 1.3230 1.3175 Heavy dollar, positive risk appetite, +0.39 SGD NEER not excessively strong		Inception	Close	B/S	Currency	Spot		Close	Rationale	P/L (%)*	
positioning overhang, hawkish BOE? 3 27-Nov-17 26-Jan-18 B GBP-USD 1.3344 1.4135 Investors may impute Brexit talks in Prevailing USD weakness. 4 16-Jan-18 02-Feb-18 S USD-SGD 1.3230 1.3175 Heavy dollar, positive risk appetite, SGD NEER not excessively strong	1	21-Nov-17	09-Jan-18	s	USD-SGD	1.3561		1.3345	risks, sanguine portfolio inflow	+1.56	
December. Prevailing USD weakness. 4 16-Jan-18 02-Feb-18 S USD-SGD 1.3230 1.3175 Heavy dollar, positive risk appetite, SGD NEER not excessively strong	2	09-May-17	12-Jan-18	В	GBP-USD	1.2927		1.3700	positioning overhang, hawkish	+4.71	
SGD NEER not excessively strong	3	27-Nov-17	26-Jan-18	В	GBP-USD	1.3344		1.4135	December. Prevailing USD	+5.56	
**of notional	4	16-Jan-18	02-Feb-18	s	USD-SGD	1.3230		1.3175		+0.39	
		**of notiona	I								

Source: OCBC Bank



This publication is solely for information purposes only and may not be published, circulated, reproduced or distributed in whole or in part to any other person without our prior written consent. This publication should not be construed as an offer or solicitation for the subscription, purchase or sale of the securities/instruments mentioned herein. Any forecast on the economy, stock market, bond market and economic trends of the markets provided is not necessarily indicative of the future or likely performance of the securities/instruments. Whilst the information contained herein has been compiled from sources believed to be reliable and we have taken all reasonable care to ensure that the information contained in this publication is not untrue or misleading at the time of publication, we cannot guarantee and we make no representation as to its accuracy or completeness, and you should not act on it without first independently verifying its contents. The securities/instruments mentioned in this publication may not be suitable for investment by all investors. Any opinion or estimate contained in this report is subject to change without notice. We have not given any consideration to and we have not made any investigation of the investment objectives, financial situation or particular needs of the recipient or any class of persons, and accordingly, no warranty whatsoever is given and no liability whatsoever is accepted for any loss arising whether directly or indirectly as a result of the recipient or any class of persons acting on such information or opinion or estimate. This publication may cover a wide range of topics and is not intended to be a comprehensive study or to provide any recommendation or advice on personal investing or financial planning. Accordingly, they should not be relied on or treated as a substitute for specific advice concerning individual situations. Please seek advice from a financial adviser regarding the suitability of any investment product taking into account your specific investment objectives, financial situation or particular needs before you make a commitment to purchase the investment product. OCBC and/or its related and affiliated corporations may at any time make markets in the securities/instruments mentioned in this publication and together with their respective directors and officers, may have or take positions in the securities/instruments mentioned in this publication and may be engaged in purchasing or selling the same for themselves or their clients, and may also perform or seek to perform broking and other investment or securities-related services for the corporations whose securities are mentioned in this publication as well as other parties generally.

This report is intended for your sole use and information. By accepting this report, you agree that you shall not share, communicate, distribute, deliver a copy of or otherwise disclose in any way all or any part of this report or any information contained herein (such report, part thereof and information, "Relevant Materials") to any person or entity (including, without limitation, any overseas office, affiliate, parent entity, subsidiary entity or related entity) (any such person or entity, a "Relevant Entity") in breach of any law, rule, regulation, guidance or similar. In particular, you agree not to share, communicate, distribute, deliver or otherwise disclose any Relevant Materials to any Relevant Entity that is subject to the Markets in Financial Instruments Directive (2014/65/EU) ("MiFID") and the EU's Markets in Financial Instruments Regulation (600/2014) ("MiFIR") (together referred to as "MiFID II"), or any part thereof, as implemented in any jurisdiction. No member of the OCBC Group shall be liable or responsible for the compliance by you or any Relevant Entity with any law, rule, regulation, guidance or similar (including, without limitation, MiFID II, as implemented in any jurisdiction).

Co.Reg.no.:193200032W